

Nasdaq | ELYS NEO | ELYS

A Premier Sports Betting & I-Gaming Company

INVESTOR
PRESENTATION
APRIL 2021

APRIL 2023

Management



Michele (Mike) Ciavarella

Executive Chairman

- ✓ Joined Elys Game Technology in 2011
- ✓ Managed Funds Association (Investment Portfolio Manager)
- ✓ Kerr Mines Ltd. (Director of Business Operations)
- ✓ B.S. from Laurentian University (Ontario, CA)



Matteo Monteverdi

President and CEO

- ✓ Joined Elys Game Technology in September 2020
- ✓ Sportradar (US President)
- ✓ IGT (Senior Vice President of Global Digital Products, Sports Betting and i-gaming
- ✓ MBA from Bocconi University and JD from Università degli Studi di Milano and



Luca Pasquini
VP of Engineering

- ✓ Co-Founder Odissea GmbH
- ✓ Over 30 years of information technology experience
- ✓ Project manager in various software and technology development projects focused on gaming
- ✓ Team leader in development of Elys Gameboard System



Alessandro Marcelli

VP of Operations

- ✓ Co-founder Newgioco and Multigioco Srl
- ✓ Managing director driving product innovation and growth to over \$410 million/yr wagers
- ✓ Over 20 years of extensive experience in regulated leisure betting
- ✓ Executive team leader with Vodafone Italia with specialty in communications



Mark J. Korb

CFO

- ✓ Joined Elys Game Technology in June 2019
- ✓ Served as CFO with over 20-years of experience high-growth companies
- ✓ Bachelor of Commerce and Bachelor of Accounting from University of Witwatersrand, Johannesburg



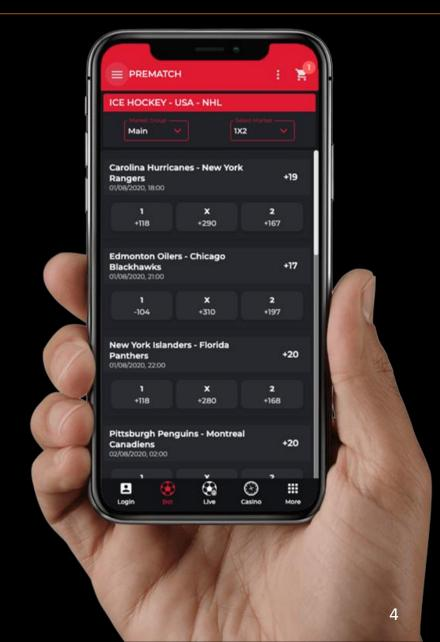


This presentation contains certain forward-looking statements within the meaning of the safe harbor provisions of the Private Securities Litigation Reform Act of 1995. These statements are identified by the use of the words "could," "believe," "anticipate," "intend," "estimate," "expect," "may," "continue," "predict," "potential," "project" and similar expressions that are intended to identify forward-looking statements. All forward-looking statements speak only as of the date of this presentation. You should not place undue reliance on these forward-looking statements. Although we believe that our plans, objectives, expectations and intentions reflected in or suggested by the forward-looking statements are reasonable, we can give no assurance that these plans, objectives, expectations or intentions will be achieved. Forward-looking statements involve significant risks and uncertainties (some of which are beyond our control) and assumptions that could cause actual results to differ materially from historical experience and present expectations or projections and the trading price for our common stock may fluctuate significantly. Forward-looking statements also are affected by the risk factors described in the Company's filings with the U.S. Securities and Exchange Commission. Except as required by law, we undertake no obligation to update or revise publicly any forward-looking statements, whether as a result of new information, future events or otherwise, after the date on which the statements are made or to reflect the occurrence of unanticipated events.



At a Glance

- Elys Game is a fully integrated, turnkey end to end international gaming technology company providing an innovative, world class Betting and i-Casino platform for land based and digital gaming operators.
- A team of approximately 100 people between San Francisco, Innsbruck, and Rome.
- Operates as:
 - B2C licensed retail and i-Gaming operator in Italy and Austria.
 - B2B end-to-end solution provider in N.A. and LATAM.
- Company with over 20 years of experience in regulated sports betting and i-gaming operating two distribution channels:
 - i. retail land-based or on-site physical venues, and
 - ii. online through PC, tablet and mobile distribution, either directly to licensed operators or through value-added re-sellers or systems integrators in the leisure betting industry
- Planning to launch U.S. operations in 2021.
- All new leading-edge, world-class betting platform with a proven end-to-end technology.



Business Highlights

Inquadram

\$575M

2020 LTM*
Wagers

\$37M

2020 LTM* Revenue +44%

Year-over-year revenue growth

USA

Market Expansion Underway

3Operational
Brands

\$89M

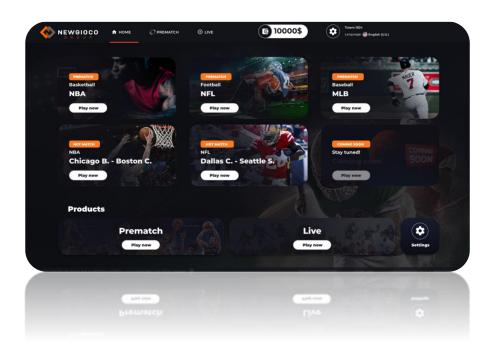
Market
Capitalization
(as of April 19'21)

* Note: LTM = Last Twelve Months

* Source: Company filings as of 12/31/2020



Product Differentiators



Agnostic, full service and easy to integrate

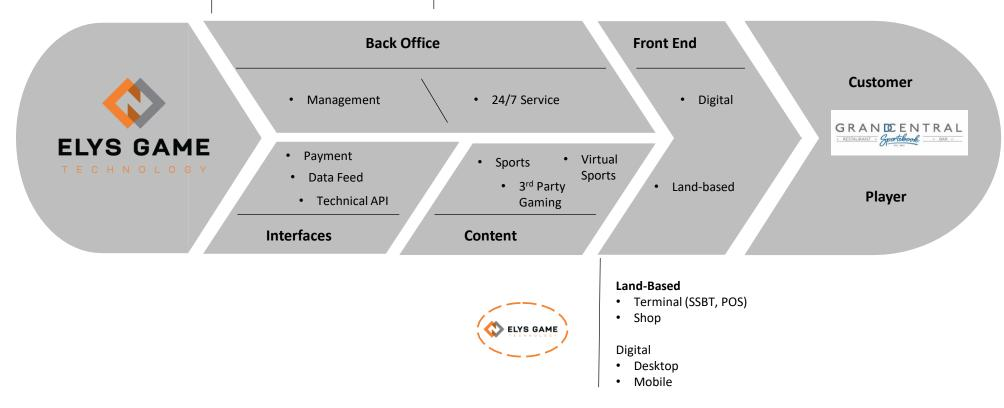
- State of the art technology based on microservices
- Highly scalable architecture with limited footprint
- Truly multichannel digital capabilities ready to be integrated with retail-based system and operations
- Digital experience at the retail location
- Already integrated with multiple payment and geo-location providers
- One stop shop iGaming plug and play system for 3rd party content providers:
- ✓ Casino and Table Games
- ✓ Virtual Dealer and Virtual Sports
- ✓ Poker and Bingo

Our Business Model for the U.S.



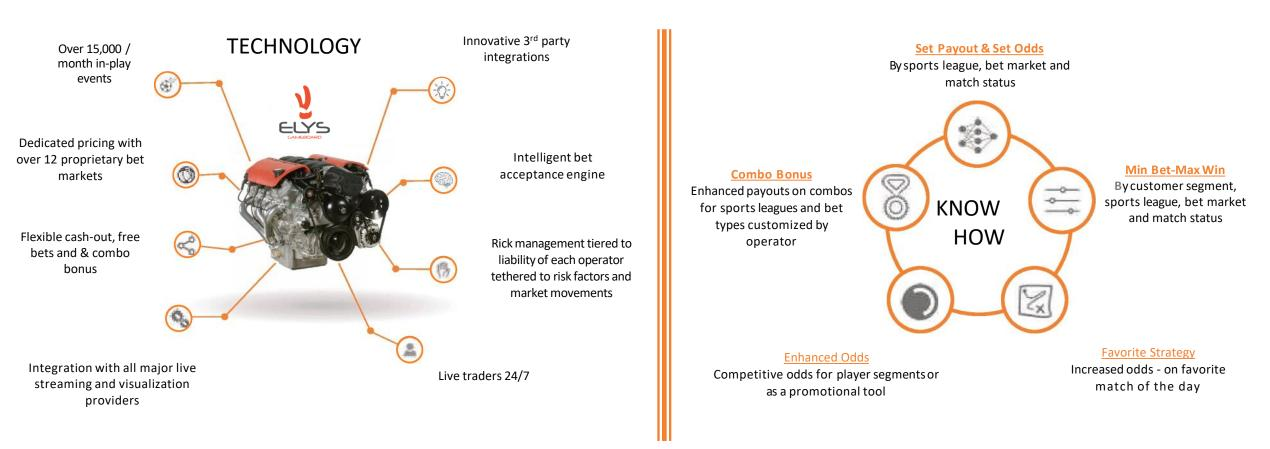
- Risk Management
- Financial Management
- Customer Management
- Content Management

- Trading Services
- Field Services
- Reporting
- Customer Service



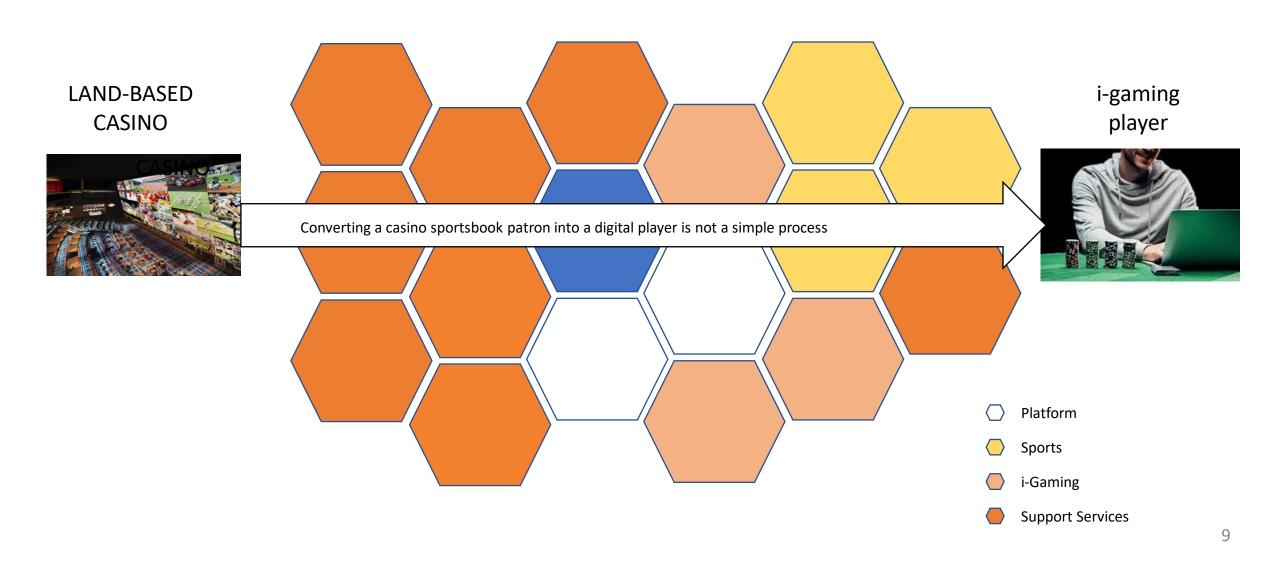
Market Driven B2B2C Demand

ELYS Goal: become the #1 supplier to U.S. B2B2C betting operators across the nation



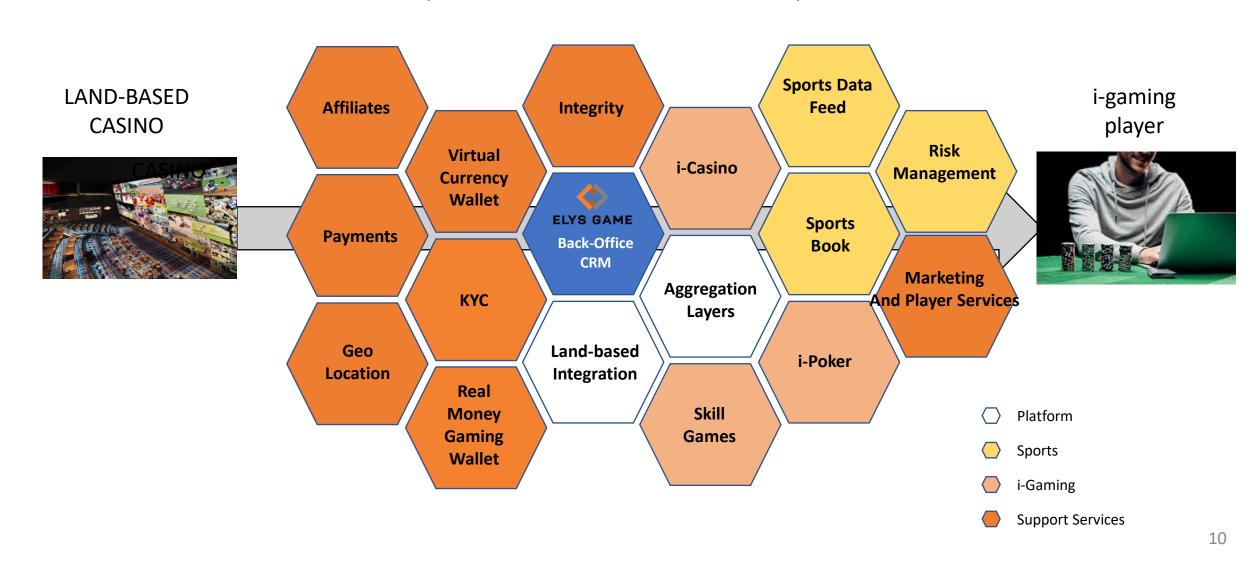
Facilitating Digital Transformation

i-gaming solution – is a complex ecosystem



Integrated Technology Matrix

...that requires orchestration with best-in-class partners



U.S. Market Opportunity

Live in 2018

Live in 2019 - 2020

Live in 2020 - 2022

Live in or after 2023

Unlikely to Pass

Wave 1

Delaware*

Mississippi

Nevada*

New Jersey*

New Mexico

Pennsylvania

Rhode Island

West Virginia

Wave 2

Arkansas

Colorado

District of Columbia

Illinois

Indiana

Iowa

Michigan

Montana

New Hampshire

North Carolina

Oregon

Tennessee

Wave 3

Connecticut

Kansas

Maine

Maryland

Massachusetts

Missouri

New York

North Dakota

Ohio

Vermont

Virginia

Washington

Wave 4

Alabama Arizona

California

Florida

Georgia

Idaho

Louisiana

Kentucky

Minnesota Nebraska

Oklahoma

South Dakota

Texas

Wisconsin

Wave 5

Alaska

Hawaii

Utah

Wyoming

*Note: States with approved i-gaming regulation

Est. Percentage of the U.S. adult population

10% 22%

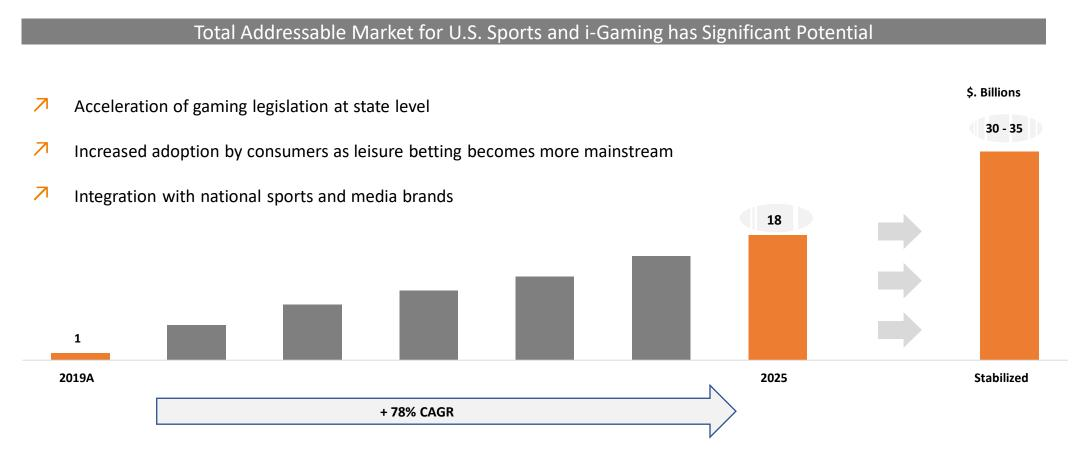
21%

45%

2%

Based on public statements: Morgan Stanley estimates that with 50% of the U.S. having access to legal sports betting by 2025, the market could generate about \$7 billion in revenue and theoretically a 50-state US sports betting market could generate \$15 billion annually.

The U.S. Sports Betting and i-Gaming Market Estimated to be \$30 - \$35 Billion at Maturity



Driving Value to U.S. Operators


First mover advantage: Elys' first U.S. rollout - Washington, D.C. - Targeting Q2-2021 (subject to licensing approval)

Elys is well positioned to capture market share in Washington, D.C. - slated to be one of the most promising opportunities in the U.S.

- Washington, D.C. activated retail and online sports betting in 2020
- Gross Revenue per capita is showing to be among the highest in the country
- 75% of the GRR is generated at retail
- Elys is partnering up with Grand Central Sportsbook as its first Class
 B customer in the U.S. market



Total Revenue Per Adult - Last 12 Months*



^{*} For DC annualized value calculated over 7 moths actuals (Aug 2020 – Feb 2021)

\$30-40M

Steady State
Market Size**

7%-15%

Target:
Elys Market Share

^{**} Internal estimates based on DC Lottery data



- Capture larger piece of value chain with effective B2B2C revenue model
- Technology has been optimized to fit the Sports betting legislation in the U.S.
 - ✓ Under contract in two states and in progress with multijurisdictional license
- Certifications:

ELYS GAME

- GLI-33 certified retail solution
- GLI RNG certified Virtual solution
- ISO 27001 management system certified







December 30,	December 31,
2019	2020

Cash and cash equivalents	\$ 5,182,598	\$ 18,945,817
Total Assets	\$ 27,825,182	\$ 35,857,979
Total Debt	\$ 4,582,202	\$ 34,547
Total Liabilities	\$ 19,023,897	\$ 15,701,626
Total Liabilities & Stockholders' Equity	\$ 27,825,182	\$ 35,857,979

- ✓ Strong cash position to support organic growth in U.S. from 2021 through 2025
- ✓ No appreciable debt
- ✓ Significant acquisition opportunities in rapidly growing US market
- ✓ Insider ownership of ~42%





In Thousands (,000's)	12/31/2016	12/31/2017	12/31/2018	12/31/2019	12/31/2020
Total Turnover (Gross Wagers)	\$ 121,952	\$ 218,520	\$ 413,226	\$ 454,133	\$ 574,258
Total Revenue	\$ 8,898	\$22,865	\$ 34,575	\$ 35,583	\$ 37,266
Selling expenses	\$ 5,846	\$ 14,672	\$ 24,142	\$ 27,584	\$ 26,109
Gross Profit	\$ 3,052	\$ 8,193	\$ 10,433	\$ 7,999	\$ 11,157
Total expenses	\$ 4,513	\$ 5,513	\$ 10,588	\$ 10,995	\$ 13,789
Operating Income	\$ (1,461)	\$ 2,680	\$ (155)	\$ (2,996)	\$ (2,632)



From May 2018, company invested available discretionary cash from Italian B2C operations on post-PASPA development of U.S. platform.

- Plan to establish first regulated Class B sports book locations in the District of Columbia with additional locations to follow across the U.S.
- Continued growth through installation of additional self-service point of sale terminals throughout Italy
- > Optimize land-based sports betting handle as physical locations reopen following the COVID-19 pandemic
- Expansion of both B2B and B2C platforms through additional regulated European markets
- Strategic partnerships and acquisitions in North America and Europe

Highly Scalable Business Model

	Pro-Forma/Annualized Run-Rate	Est. Near-Term Goal (1-2 Years)	Est. Mid-Term Goal (3-5 Years)
Revenue	~\$37M	\$50M+	\$100M+
Gross Margin (All Products)	~6.5%	~12%	~18%
Operating Margin	-	8%-12%	16%-18%

- Modern, micro-services tech architecture facilities low-cost scalability with a limited footprint in each new state
- Focus on both organic growth and acquisitions
- Anticipate profitability and strong cash flow as revenue increases
- Clean capital structure and solid balance sheet: ~ \$18 million of cash and cash equivalents
- Positive working capital; and over \$20 of million stockholders' equity



Key Statistics

Ticker:	ELYS
Exchange:	NASDAQ / NEO
Share price (as of 04/19/21):	\$4.07
Common stock outstanding (as of 04/19/21):	21.5 M
Market capitalization (as of 04/19/21):	\$89 M
Stock options (weighted average strike price \$2.86) (as of 12/31/20)	1.6 M
Warrants (weighted average strike price \$2.62) (as of 12/31/20):	0.6 M
Total potential shares outstanding (proceeds of ~\$2M if options & warrants fully exercised)	~23.7 M
Insider ownership (as of 04/31/21):	41.4%
Fiscal year-end:	December 31

www.elysgame.com

